

SUBDIVISION: Date Palm Proposed Paint Schemes LOCATION: Irvine, CA, 92620 Scheme 1

	DE6368 Walrus Trim/Fascia RL#592
	DET598 Good Night! Shutters Option 1 RL#895
	DET613 Coal Miner Shutters Option 2 RL#910
DEC751 Ash Gray	DET613 Coal Miner
Main Body RL#654	Entry Doors & Garage Doors RL#910

NOTES TO HOMEOWNERS:

**COLOR DISCLAIMER:** These color chips are produced as accurately as possible; however, actual paint colors may vary from these samples and from batch to batch. Paint colors are affected by many factors, including lighting, age, type of finish, type of surface, and adjacent colors. Some colors may require more than one coat for complete coverage. If final color appearance and color matches are critical, paint should be sampled on the actual surface before full application. Application of the paint constitutes acceptance of the color. Dunn-Edwards assumes no responsibility for color after application.

Courtesy	CONVENIENT DUNN-EDWARDS STORE LO		RE LOCATIONS
Discount*	Tustin - 086 13662 Newport Ave	Laguna Hills - 031 16191 Lake Forest Dr	Costa Mesa - 067 3015 Bristol St
Provide this account	(714) 731-4113	(949) 788-0950	(714) 432-8745
number and save up to 37% off LIST PRICE on Dunn-Edwards	North Tust	IRVINE SPECTRUM CENTER	SOUTH COAST METRO 55
nanufactured paint roducts.	Santa Ak 200 Tustin		John Wayne
	Sender One Climbin Sender City - Santa /		Google

**COLOR USE ADVISORY:** The color schemes presented are based on original color specifications approved by your community. Your community's color standards may have changed. Before undertaking your painting project, it is recommended that you seek approval of your color selections from the appropriate governing body for your community.

#### (888) DE PAINT<sup>®</sup> dunnedwards.com

\*Courtesy discount valid at Dunn-Edwards stores only. Offer not valid at Independent Paint Dealer locations, as other discounts may apply.





SUBDIVISION: Date Palm Proposed Paint Schemes LOCATION: Irvine, CA, 92620 Scheme 2

	DEW340 Whisper Trim/Fascia RL#003
	DET620 Barnwood Gray Shutters Option 1 RL#917
	DET631 Cocoa Powder Shutters Option 2 RL#928
DE6213 Fine Grain Main Body	DET631 Cocoa Powder Entry Doors & Garage Doors
RL#514	RL#928

NOTES TO HOMEOWNERS:

**COLOR DISCLAIMER:** These color chips are produced as accurately as possible; however, actual paint colors may vary from these samples and from batch to batch. Paint colors are affected by many factors, including lighting, age, type of finish, type of surface, and adjacent colors. Some colors may require more than one coat for complete coverage. If final color appearance and color matches are critical, paint should be sampled on the actual surface before full application. Application of the paint constitutes acceptance of the color. Dunn-Edwards assumes no responsibility for color after application.

Courtesy	CONVENIENT	DUNN-EDWARDS STO	RE LOCATIONS
Discount*	Tustin - 086 13662 Newport Ave	Laguna Hills - 031 16191 Lake Forest Dr	Costa Mesa - 067 3015 Bristol St
Provide this account	(714) 731-4113	(949) 788-0950	(714) 432-8745
number and save up to 37% off LIST PRICE on Dunn-Edwards	North Tust	IRVINE SPECTRUM CENTER	SOUTH COAST METRO 55
nanufactured paint products.	Santa Ak 200 Tustin		John Wayne
	Sender One Climbin Google		Google

**COLOR USE ADVISORY:** The color schemes presented are based on original color specifications approved by your community. Your community's color standards may have changed. Before undertaking your painting project, it is recommended that you seek approval of your color selections from the appropriate governing body for your community.

### (888) DE PAINT<sup>®</sup> dunnedwards.com

\*Courtesy discount valid at Dunn-Edwards stores only. Offer not valid at Independent Paint Dealer locations, as other discounts may apply.





SUBDIVISION: Date Palm Proposed Paint Schemes LOCATION: Irvine, CA, 92620 Scheme 3

	DE6214 Pigeon Gray Trim/Fascia RL#570
	DEC755 Cocoa Shutters Option 1 RL#674
	DEA186 Black Pearl Shutters Option 2 RL#475
DE6212 Crisp Muslin Main Body RL#514	DEA186 Black Pearl Entry Doors & Garage Doors RL#475

NOTES TO HOMEOWNERS:

**COLOR DISCLAIMER:** These color chips are produced as accurately as possible; however, actual paint colors may vary from these samples and from batch to batch. Paint colors are affected by many factors, including lighting, age, type of finish, type of surface, and adjacent colors. Some colors may require more than one coat for complete coverage. If final color appearance and color matches are critical, paint should be sampled on the actual surface before full application. Application of the paint constitutes acceptance of the color. Dunn-Edwards assumes no responsibility for color after application.

Courtesy	CONVENIENT	DUNN-EDWARDS STO	RE LOCATIONS
Discount*	Tustin - 086 13662 Newport Ave	Laguna Hills - 031 16191 Lake Forest Dr	Costa Mesa - 067 3015 Bristol St
Provide this account	(714) 731-4113	(949) 788-0950	(714) 432-8745
number and save up to 37% off LIST PRICE on Dunn-Edwards	North Tust	IRVINE SPECTRUM CENTER	SOUTH COAST METRO 55
nanufactured paint products.	Santa Ak 200 Tustin		John Wayne
	Sender One Climbin Google		Google

**COLOR USE ADVISORY:** The color schemes presented are based on original color specifications approved by your community. Your community's color standards may have changed. Before undertaking your painting project, it is recommended that you seek approval of your color selections from the appropriate governing body for your community.

#### (888) DE PAINT<sup>®</sup> dunnedwards.com

\*Courtesy discount valid at Dunn-Edwards stores only. Offer not valid at Independent Paint Dealer locations, as other discounts may apply.





SUBDIVISION: Date Palm Proposed Paint Schemes LOCATION: Irvine, CA, 92620 Scheme 4



**NOTES TO HOMEOWNERS:** 

**COLOR DISCLAIMER:** These color chips are produced as accurately as possible; however, actual paint colors may vary from these samples and from batch to batch. Paint colors are affected by many factors, including lighting, age, type of finish, type of surface, and adjacent colors. Some colors may require more than one coat for complete coverage. If final color appearance and color matches are critical, paint should be sampled on the actual surface before full application. Application of the paint constitutes acceptance of the color. Dunn-Edwards assumes no responsibility for color after application.

Courtesy	CONVENIENT	DUNN-EDWARDS STO	RE LOCATIONS
Discount*	Tustin - 086 13662 Newport Ave	Laguna Hills - 031 16191 Lake Forest Dr	Costa Mesa - 067 3015 Bristol St
Provide this account	(714) 731-4113	(949) 788-0950	(714) 432-8745
number and save up to 37% off LIST PRICE on Dunn-Edwards	North Tust	IRVINE SPECTRUM CENTER	SOUTH COAST METRO 55
nanufactured paint products.	Santa Ak 200 Tustin		John Wayne
	Sender One Climbin Google		Google

**COLOR USE ADVISORY:** The color schemes presented are based on original color specifications approved by your community. Your community's color standards may have changed. Before undertaking your painting project, it is recommended that you seek approval of your color selections from the appropriate governing body for your community.

### (888) DE PAINT<sup>®</sup> dunnedwards.com

\*Courtesy discount valid at Dunn-Edwards stores only. Offer not valid at Independent Paint Dealer locations, as other discounts may apply.





SUBDIVISION: Date Palm Proposed Paint Schemes LOCATION: Irvine, CA, 92620 Scheme 5

	DE6372 Lace Veil Trim/Fascia RL#537
	DE6314 Dark Pewter Shutters Option 1 RL#584
	DE6377 Boat Anchor Shutters Option 2 RL#593
DE6374 Silver Polish	DE6377 Boat Anchor
Main Body RL#537	Entry Doors & Garage Doors RL#593

NOTES TO HOMEOWNERS:

**COLOR DISCLAIMER:** These color chips are produced as accurately as possible; however, actual paint colors may vary from these samples and from batch to batch. Paint colors are affected by many factors, including lighting, age, type of finish, type of surface, and adjacent colors. Some colors may require more than one coat for complete coverage. If final color appearance and color matches are critical, paint should be sampled on the actual surface before full application. Application of the paint constitutes acceptance of the color. Dunn-Edwards assumes no responsibility for color after application.

Courtesy			EDWARDS STORE LOCATIONS	
Discount*	Tustin - 086 13662 Newport Ave	Laguna Hills - 031 16191 Lake Forest Dr	Costa Mesa - 067 3015 Bristol St	
Provide this account	(714) 731-4113	(949) 788-0950	(714) 432-8745	
number and save up to 37% off LIST PRICE on Dunn-Edwards	North Tust		SOUTH COAST METRO 55	
anufactured paint oducts.	Santa Alecoo Tustin		John Wayne	
	Sender One Climbin Google	Google	Airport V Google	

**COLOR USE ADVISORY:** The color schemes presented are based on original color specifications approved by your community. Your community's color standards may have changed. Before undertaking your painting project, it is recommended that you seek approval of your color selections from the appropriate governing body for your community.

### (888) DE PAINT<sup>®</sup> dunnedwards.com

\*Courtesy discount valid at Dunn-Edwards stores only. Offer not valid at Independent Paint Dealer locations, as other discounts may apply.





SUBDIVISION: Date Palm Proposed Paint Schemes LOCATION: Irvine, CA, 92620 Scheme 6

	DET631 Cocoa Powder Trim/Fascia RL#928
	DE6222 Weather Board Shutters Option 1 RL#571
	DEA184 Parisian Night Shutters Option 2 RL#473
DE6218 Antique Paper Main Body RL#515	DEA184 Parisian Night Entry Doors & Garage Doors RL#473

NOTES TO HOMEOWNERS:

**COLOR DISCLAIMER:** These color chips are produced as accurately as possible; however, actual paint colors may vary from these samples and from batch to batch. Paint colors are affected by many factors, including lighting, age, type of finish, type of surface, and adjacent colors. Some colors may require more than one coat for complete coverage. If final color appearance and color matches are critical, paint should be sampled on the actual surface before full application. Application of the paint constitutes acceptance of the color. Dunn-Edwards assumes no responsibility for color after application.

Courtesy		NT DUNN-EDWARDS STORE LOCATIONS	
Discount*	Tustin - 086 13662 Newport Ave	Laguna Hills - 031 16191 Lake Forest Dr	Costa Mesa - 067 3015 Bristol St
Provide this account	(714) 731-4113	(949) 788-0950	(714) 432-8745
umber and save up to 7% off LIST PRICE on Dunn-Edwards	North Tust	SPECTRUM CENTER	SOUTH COAST METRO 55
anufactured paint oducts.	Santa Ale 200 Tustin		John Wayne
	Sender One Climbin Sender City - Santa	Google	Google

**COLOR USE ADVISORY:** The color schemes presented are based on original color specifications approved by your community. Your community's color standards may have changed. Before undertaking your painting project, it is recommended that you seek approval of your color selections from the appropriate governing body for your community.

### (888) DE PAINT<sup>®</sup> dunnedwards.com

\*Courtesy discount valid at Dunn-Edwards stores only. Offer not valid at Independent Paint Dealer locations, as other discounts may apply.





SUBDIVISION: Date Palm Proposed Paint Schemes LOCATION: Irvine, CA, 92620 Scheme 7

	DET620 Barnwood Gray Trim/Fascia RL#917
	DET439 Spice of Life Shutters Option 1 RL#736
	DEC756 Weathered Brown Shutters Option 2 RL#679
DE6226 Foggy Day Main Body RL#516	DEC756 Weathered Brown Entry Doors & Garage Doors RL#679

NOTES TO HOMEOWNERS:

**COLOR DISCLAIMER:** These color chips are produced as accurately as possible; however, actual paint colors may vary from these samples and from batch to batch. Paint colors are affected by many factors, including lighting, age, type of finish, type of surface, and adjacent colors. Some colors may require more than one coat for complete coverage. If final color appearance and color matches are critical, paint should be sampled on the actual surface before full application. Application of the paint constitutes acceptance of the color. Dunn-Edwards assumes no responsibility for color after application.

Courtesy	CONVENIENT DUNN-EDWARDS STORE LOCATIONS		
Discount*	Tustin - 086 13662 Newport Ave	Laguna Hills - 031 16191 Lake Forest Dr	Costa Mesa - 067 3015 Bristol St
Provide this account	(714) 731-4113	(949) 788-0950	(714) 432-8745
number and save up to 37% off LIST PRICE on Dunn-Edwards	North Tust	IRVINE SPECTRUM CENTER	SOUTH COAST METRO 55
nanufactured paint products.	Santa Ak 200 Tustin		John Wayne
	Sender One Climbin Google		Google

**COLOR USE ADVISORY:** The color schemes presented are based on original color specifications approved by your community. Your community's color standards may have changed. Before undertaking your painting project, it is recommended that you seek approval of your color selections from the appropriate governing body for your community.

### (888) DE PAINT<sup>®</sup> dunnedwards.com

\*Courtesy discount valid at Dunn-Edwards stores only. Offer not valid at Independent Paint Dealer locations, as other discounts may apply.





SUBDIVISION: Date Palm Proposed Paint Schemes LOCATION: Irvine, CA, 92620 Scheme 8

	DET620 Barnwood Gray Trim/Fascia RL#917
	DET628 Charcoal Sketch Shutters Option 1 RL#925
	DE6314 Dark Pewter Shutters Option 2 RL#584
DEC774 Shady	DE6314 Dark Pewter
Main Body RL#670	Entry Doors & Garage Doors RL#584

NOTES TO HOMEOWNERS:

**COLOR DISCLAIMER:** These color chips are produced as accurately as possible; however, actual paint colors may vary from these samples and from batch to batch. Paint colors are affected by many factors, including lighting, age, type of finish, type of surface, and adjacent colors. Some colors may require more than one coat for complete coverage. If final color appearance and color matches are critical, paint should be sampled on the actual surface before full application. Application of the paint constitutes acceptance of the color. Dunn-Edwards assumes no responsibility for color after application.

Courtesy	CONVENIENT DUNN-EDWARDS STORE LOCATIONS		
Discount*	Tustin - 086 13662 Newport Ave	Laguna Hills - 031 16191 Lake Forest Dr	Costa Mesa - 067 3015 Bristol St
Provide this account	(714) 731-4113	(949) 788-0950	(714) 432-8745
number and save up to 37% off LIST PRICE on Dunn-Edwards	North Tust	IRVINE SPECTRUM CENTER	SOUTH COAST METRO 55
nanufactured paint roducts.	Santa Are Zoo Tustin		John Wayne
	Sender One Climbin Sender City - Santa /		Google

**COLOR USE ADVISORY:** The color schemes presented are based on original color specifications approved by your community. Your community's color standards may have changed. Before undertaking your painting project, it is recommended that you seek approval of your color selections from the appropriate governing body for your community.

#### (888) DE PAINT<sup>®</sup> dunnedwards.com

\*Courtesy discount valid at Dunn-Edwards stores only. Offer not valid at Independent Paint Dealer locations, as other discounts may apply.



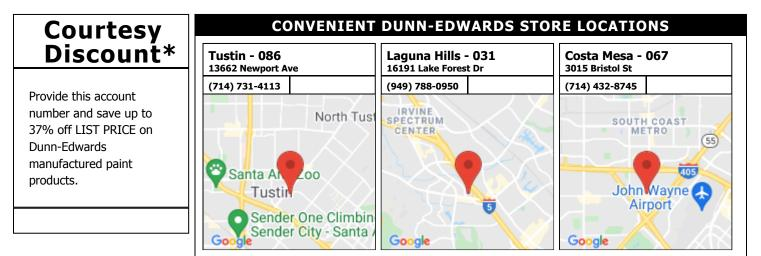


SUBDIVISION: Date Palm Proposed Paint Schemes LOCATION: Irvine, CA, 92620 Scheme 9

	DE6367 Covered in Platinum Trim/Fascia RL#536
	DE6369 Legendary Gray Shutters Option 1 RL#592
	DEA002 Black Shutters Option 2 RL#476
DE6372 Lace Veil Main Body RL#537	DEA002 Black Entry Doors & Garage Doors RL#476

**NOTES TO HOMEOWNERS:** 

**COLOR DISCLAIMER:** These color chips are produced as accurately as possible; however, actual paint colors may vary from these samples and from batch to batch. Paint colors are affected by many factors, including lighting, age, type of finish, type of surface, and adjacent colors. Some colors may require more than one coat for complete coverage. If final color appearance and color matches are critical, paint should be sampled on the actual surface before full application. Application of the paint constitutes acceptance of the color. Dunn-Edwards assumes no responsibility for color after application.



**COLOR USE ADVISORY:** The color schemes presented are based on original color specifications approved by your community. Your community's color standards may have changed. Before undertaking your painting project, it is recommended that you seek approval of your color selections from the appropriate governing body for your community.

### (888) DE PAINT<sup>®</sup> dunnedwards.com

\*Courtesy discount valid at Dunn-Edwards stores only. Offer not valid at Independent Paint Dealer locations, as other discounts may apply.



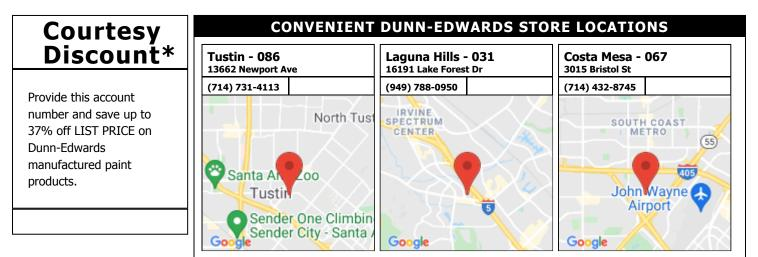


SUBDIVISION: Date Palm Proposed Paint Schemes LOCATION: Irvine, CA, 92620 Scheme 10

	DEHW08 Classic White Trim/Fascia
	DEA002 Black Shutters Option 1 RL#476
	DET616 Equinox Shutters Option 2 RL#913
DE6367 Covered in Platinum Main Body RL#536	DET616 Equinox Entry Doors & Garage Doors RL#913

**NOTES TO HOMEOWNERS:** 

**COLOR DISCLAIMER:** These color chips are produced as accurately as possible; however, actual paint colors may vary from these samples and from batch to batch. Paint colors are affected by many factors, including lighting, age, type of finish, type of surface, and adjacent colors. Some colors may require more than one coat for complete coverage. If final color appearance and color matches are critical, paint should be sampled on the actual surface before full application. Application of the paint constitutes acceptance of the color. Dunn-Edwards assumes no responsibility for color after application.



**COLOR USE ADVISORY:** The color schemes presented are based on original color specifications approved by your community. Your community's color standards may have changed. Before undertaking your painting project, it is recommended that you seek approval of your color selections from the appropriate governing body for your community.

### (888) DE PAINT<sup>®</sup> dunnedwards.com

\*Courtesy discount valid at Dunn-Edwards stores only. Offer not valid at Independent Paint Dealer locations, as other discounts may apply.





SUBDIVISION: Date Palm Proposed Paint Schemes LOCATION: Irvine, CA, 92620 Scheme 11

	DET617 Winter Morn Trim/Fascia RL#914	
	DET611 Iron-ic Shutters Option 1 RL#908	
	DET598 Good Night! Shutters Option 2 RL#895	
DET618 Industrial Age	DET598 Good Night!	
Main Body RL#915	Entry Doors & Garage Doors RL#895	

NOTES TO HOMEOWNERS:

**COLOR DISCLAIMER:** These color chips are produced as accurately as possible; however, actual paint colors may vary from these samples and from batch to batch. Paint colors are affected by many factors, including lighting, age, type of finish, type of surface, and adjacent colors. Some colors may require more than one coat for complete coverage. If final color appearance and color matches are critical, paint should be sampled on the actual surface before full application. Application of the paint constitutes acceptance of the color. Dunn-Edwards assumes no responsibility for color after application.

Courtesy	CONVENIENT DUNN-EDWARDS STORE LOCATIONS		
Discount*	Tustin - 086 13662 Newport Ave	Laguna Hills - 031 16191 Lake Forest Dr	Costa Mesa - 067 3015 Bristol St
Provide this account	(714) 731-4113	(949) 788-0950	(714) 432-8745
umber and save up to 7% off LIST PRICE on Dunn-Edwards	North Tust	SPECTRUM CENTER	SOUTH COAST METRO 55
anufactured paint oducts.	Santa Ale 200 Tustin		John Wayne
	Sender One Climbin Sender City - Santa	Google	Google

**COLOR USE ADVISORY:** The color schemes presented are based on original color specifications approved by your community. Your community's color standards may have changed. Before undertaking your painting project, it is recommended that you seek approval of your color selections from the appropriate governing body for your community.

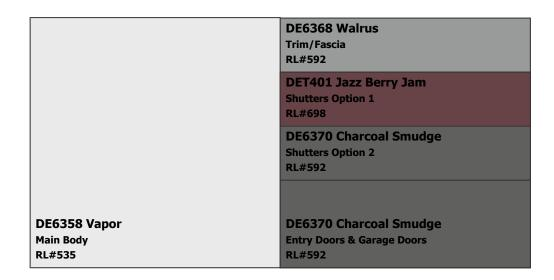
### (888) DE PAINT<sup>®</sup> dunnedwards.com

\*Courtesy discount valid at Dunn-Edwards stores only. Offer not valid at Independent Paint Dealer locations, as other discounts may apply.





SUBDIVISION: Date Palm Proposed Paint Schemes LOCATION: Irvine, CA, 92620 Scheme 12



NOTES TO HOMEOWNERS:

**COLOR DISCLAIMER:** These color chips are produced as accurately as possible; however, actual paint colors may vary from these samples and from batch to batch. Paint colors are affected by many factors, including lighting, age, type of finish, type of surface, and adjacent colors. Some colors may require more than one coat for complete coverage. If final color appearance and color matches are critical, paint should be sampled on the actual surface before full application. Application of the paint constitutes acceptance of the color. Dunn-Edwards assumes no responsibility for color after application.

Courtesy	CONVENIENT DUNN-EDWARDS STORE LOCATIONS		
Discount*	Tustin - 086 13662 Newport Ave	Laguna Hills - 031 16191 Lake Forest Dr	Costa Mesa - 067 3015 Bristol St
Provide this account	(714) 731-4113	(949) 788-0950	(714) 432-8745
number and save up to 37% off LIST PRICE on Dunn-Edwards	North Tust	SPECTRUM CENTER	SOUTH COAST METRO 55
nanufactured paint products.	Santa Ale Zoo Tustin		John Wayne
	Sender One Climbin Google		Google

**COLOR USE ADVISORY:** The color schemes presented are based on original color specifications approved by your community. Your community's color standards may have changed. Before undertaking your painting project, it is recommended that you seek approval of your color selections from the appropriate governing body for your community.

#### (888) DE PAINT<sup>®</sup> dunnedwards.com

\*Courtesy discount valid at Dunn-Edwards stores only. Offer not valid at Independent Paint Dealer locations, as other discounts may apply.

